

Central Management & Monitoring

for DrayTek CPE

© 2017 DrayTek UK. Version 17/08/17

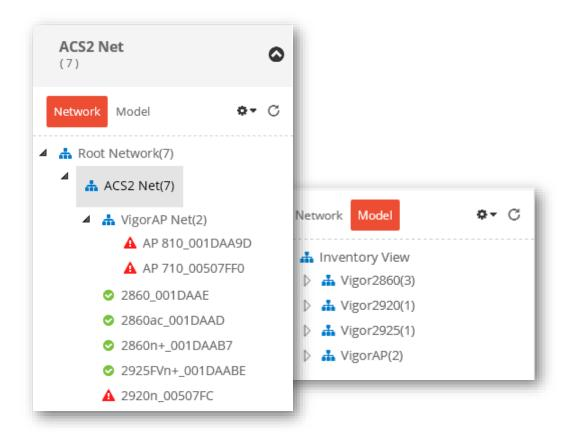
Introducing DrayTek VigorACS 2

DrayTek VigorACS 2 is a central management platform intended to manage and monitor estates of DrayTek CPE – routers and access points.

At a glance, you're able to view all of your devices from a single portal, change settings and monitor uptime or problems in real-time. Alarms (which can also be emailed) advise you of any current or previous issues with connectivity (WAN or VPN) and comprehensive reporting enables you to keep an eye on usage across all of your devices.

The VigorACS 2 server is accessed through your web-browser, so is available to you from anywhere on the web. In the following pages, we show screenshots of some of the main pages. For full details and an in-depth explanation of the features, please contact us.

At-a-glance device estate with groupings



You can have unlimited sub-groups, for example, Grouped by customer type, company, country etc.

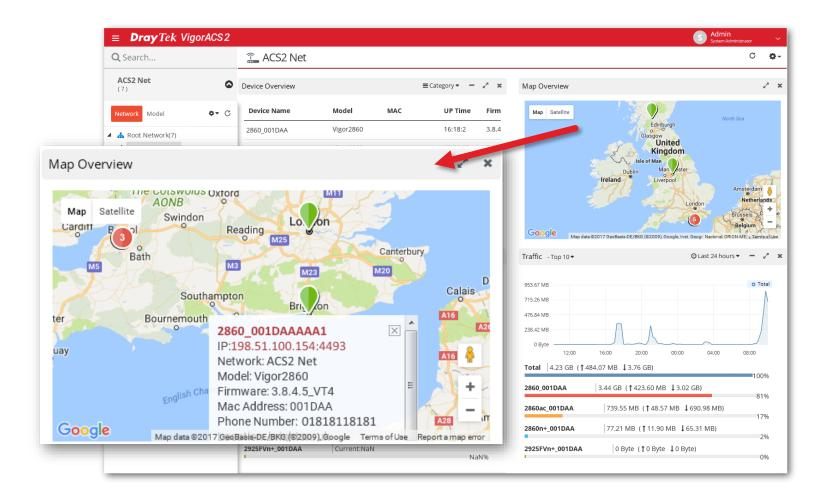


Device Admin Screen

 A Root Network(2) A A Example Network(2) 	Setting Map	
 P Hampstead Town Hall DrayTek 	🛅 Delete This Device 👗 Change Network	
	Status Disable Enable	Known Device
	Device ID	Network ID
	11837	1424
	Model Name	Device Name
	Vigor2860n	Hampstead Town Hall
	Note 1	Note 2
	Located in 1st floor closet	
	Serial number	MAC Address
	123456789012	001DAAD88BB8
	Location	IP
	NW3 4QD	198.51.100.154
	Phone No.	Port
	07775551234	8069



Integration with Google Maps



Device Dashboard View Screen

■ DrayTek VigorACS2								S Adr	nin m Administrator 🛛 🗸 🗸
Q Search	🚠 2860ac_001	DAAB88BB8		[Device Status: o	nline Alarms: 0	Active Clients: 2	Auto Refresh: Disa	able 🔹 C
2860ac_001DAAB88BB8 (ACS2 Net) DEVICE MENU	ACT WAN2 QoS Concerning USB DSL WCF Factor 2.4G 5G DoS	UFGYTEK Vigor Vola Ski Vola John Vola Ski	2860ac why Frewall		WAN Over 381.47 MB - 286.10 MB -	view			O Last 24 hours ▼
Dashboard	Device Information		DSL Information		190.73 MB				
Monitoring Configuration		2860ac_001DAAB88B http://86.189.133.220	DSL Status DSL Type	Up ADSL	95.37 MB	18:00 20:00 22:00	00:00 02:00	04:00 06:00	08:00 10:00
SYSTEM MENU		ACS2 Net Vigor2860ac	Modulation Type Download Speed(kbps)	ADSL_2plus		40.21 MB (↑ 48.95 MB 714.28 MB (↑ 46.36 MB	↓ 691.25 MB)		100 %
Maintenance Reports		3.8.4.5_VT4 001DAAB88BB8	Upload Speed(kbps) SNR Margin	1035 9	_	25.93 MB (↑2.59 MB			96 %
Provisioning Network Management		2 days 20:54:45	Loop Attenuation(0.1dB) CRC Errors	350 2363		0Byte (†10Byte ↓0E 0Byte (†10Byte ↓0E	-		0 %
System User		✓ show more		✓ show more		Line/Mode	IP	Uptime	Active Mode
About	System Resource	61 %	Memory	⊙ Last 24 hours ▼ 79 %	WAN1 WAN2	ADSL / PPPoA Ethernet / DHCP Client	86.189.133.220	0 2d 20h 50m 0d 00h 00m	Always On Always On
	30% 20% 10%	MMM mm	100% 75% 50% 25%			USB /		0d 00h 00m 0d 00h 00m	Always On Always On
	0% 15:40 21:0	0 02:20 07:40	0% 15:40 21:00 (02:20 07:40	LAN Overv	iew			🛛 Last 24 hours 🕶
	Connectivity and Alerts Id Start Time		0 r Time Type	/0 ⊘Last 7 days ▼ Mes	10				o Active Clients
		No data avail	able in table		5	\checkmark	\mathbb{N}^{-1}	1	



Mass Firmware Upgrade

■ DrayTek VigorACS2						
Q Search	Maintenance >Firmware Upgrade					
ACS2 Net	Firmware Upgrade Job Settings					
NETWORK MENU Dashboard	Name	Company1_3846BT		· •		
Monitoring	Job Type	Normal	Auth Key Check			
Configuration	Model	Vigor2860n+	*			
SYSTEM MENU	Modem Version	*	•]		
Maintenance	Firmware Version	3.8.4.6_BT	Ŧ			
Scheduled Backup Configuration Restore	File Path	/ACSNet/SharedF	irmware/v2860_3846			
Firmware Upgrade	Status	Disable	Enable			
Device Reboot System Password Reset	Time Interval	Any	Specify a Time	Schedule Profile]	
Schedule Profile	Specify Start Date	\bigcirc				
File Manager	Device to Upgrade					
Reports						
Provisioning	Name	Model Name	Firmware V	ersion	Apply	
Network Management	Root Network(9)				NO	•
System	ACS2 Net(9)				YES	v
User					🗙 Cancel 🖹 S	ave

DrayTek

<u>Alarms</u>

■ DrayTek VigorACS2									S Adm	iin Administrator
Q Search	0	Mon	itorin	g >Alarm						
Example Network (2)	searc	ch No. /	Device N	ame / MAC	Time Inte	erval : 2017/07/18 t	to 2017/08/17			
NETWORK MENU	Alarm	•	History	1						
Dashboard	Alam	U	nisiory							
Monitoring	*	, Export	t All 🗊	Delete 🗎 Delete All				м	< 1 /1 >	M C \$
Alarm			No.	Time	Device Name	MAC Address	Alarm Level	Alarm Message	Alarm Type	Ack Status
Logs			1805	2017/08/15 05:24:30 PM	Vigor2860n WD6	001DAAD88BB8	🛕 Critical	Device Loss Connection	Device Loss Connection	Not Ack
Configuration			1183	2017/08/14 11:39:57 AM	DrayTek	001DAAEEEEEE	🔺 Critical	Device Loss Connection	Device Loss Connection	Not Ack
SYSTEM MENU			487	2017/08/10 04:24:57 PM	DrayTek	001DAAEEFF11	🔺 Critical	Device Loss Connection	Device Loss Connection	Not Ack
Maintenance										
Reports										
Provisioning										
Network Management										
System										
User										





■ DrayTek VigorACS2		System Administrator
Q Search	Monitoring >Log	
ACS2 Net (9) NETWORK MENU	Log Type: All CPE Actions ▼ search ID / Device Name / Device ID / MAC / IP / ▲ Export All @ Delete @ Delete All	Time Interval : 2017/06/20 to 2017/07/20
Dashboard	ID Device Name Device ID MAC Address Device IP	Action Action ID Time
Monitoring	□ 455 2860n+_001DAAB7 2	Transfer Complete 33 2017/07/20 05:42:30 PM
Alarm	□ 454 2860n+_001DAAB7 2	Inform 337 2017/07/20 05:42:29 PM
Logs	□ 453 2860n+_001DAAB7 2	Download 34 2017/07/20 05:40:24 PM
	All CPE Actions All CPE Actions Device Reboot Reboot By CPE Reset System Password Set Parameter File Transfer Setting Profile Device SysLog CPE Notify Device Register Device Operate	



Provisioning Screen

Q Search	Provisioning >Glo	al Parameters	
Example Network	Profile : Provisioning		Primary View Parameter List
NETWORK MENU Dashboard Monitoring Configuration SYSTEM MENU Maintenance	Pouting	WPA2/PSK	
Reports Provisioning	Wireless 2.4G	Type 8~63 ASCII character or 64 Hexadecimal digits leading by "0x"	
Network & Devices Global Parameters CPE Set Parameters CPE Keep Parameters	General SSID Security 5G		
Network Management System User			🗙 Cancel 🖺 Save
		Copyright © DrayTek Corp. All Rights Reserved.	Your reliable networking solutions partn



Mass Backup/Restore

■ DrayTek VigorACS	2	System Administrator
Q Search	Maintenance >Scheduled Ba	ackup
2860_001DAAE (ACS2 Net)	User Group : ACS_Network	v
DEVICE MENU	Networks & Devices Backup Setting	as Profile
Dashboard		
Monitoring		C
Configuration	Name	Profile ld
	Root Network(7)	
SYSTEM MENU	ACS2 Net(7)	MonthlyBackup •
Maintenance	▷ 😵 VigorAP Net(2)	Weekly
Scheduled Backup	2860n+_001DAAB7	Daily
Configuration Restore	2920n_00507FC	· · · · · · · · · · · · · · · · · · ·
Firmware Upgrade	2860ac_001DAAD	
Device Reboot	2860_001DAAE	
System Password Reset	2925FVn+_001DAAE	3E v
Schedule Profile	•	· · · · · · · · · · · · · · · · · · ·
File Manager		
Reports		🖺 Save

DrayTek

Reporting

+ Create new report			希 Report			
Select report type			× Report 1	Report 2	Crea	ate a Report
Trafic	WAN Graph		1 / 1		¢	± ē
Select time interval						
Preset Custom			Via		Donort	.
[∰] Start day 08/10/2017	End day		vigo	orACS	кероп	·
	08/17/2017			S	tatus Over	view Red
Start time	② End time 11:50 DM		Device T			
12:00 AM	11:59 PM		Severity	otal Count:14 Device_Name		
Select devices			Normal		DAA_Vigor2860	Vn+ 001DA
Model Name	Modem Version S	Severity	Normal	· -	DAA_Vigor2860	
ALL	ALL	ALL	Critical	- · -	DAA_Vigor2860	_
			Critical		DAA Vigor2860	_
Name	Model Name	Firmware V	Normal	· -	DAA_Vigor2860	-
Content (2)			_			
D 🗹 🐼 Example Netv	vork(2)					
			, i i	_		
			🗙 Cancel 🕂 G	uery		

DrayTek



_

Make Bulk Changes via Global Parameters

\equiv Dray Tek VigorACS2			System Administrator
Q Search	Provisioning >Network & Devices		
Root Network (453)	User Group : RootGroup		
NETWORK MENU	Name	Profile Id	
Dashboard	Root Network(453)	ACS Defaults	•
Monitoring	DrayTek Facilities(42)	Firewall Update 24/08/17	•
Configuration	OrayTek UK Test Routers(12)	Firewall Update 24/08/17	-
comparation	Sapital Business Park(7)	ACS Defaults	•
SYSTEM MENU	Sompany1 Ltd(24)	Firewall Update 24/08/17	•
Maintenance			
Reports			
Provisioning			
Network & Devices			
Global Parameters			
CPE Set Parameters			
CPE Keep Parameters			
Network Management			
System			
User			
About			🗙 Cancel 🖺 Save

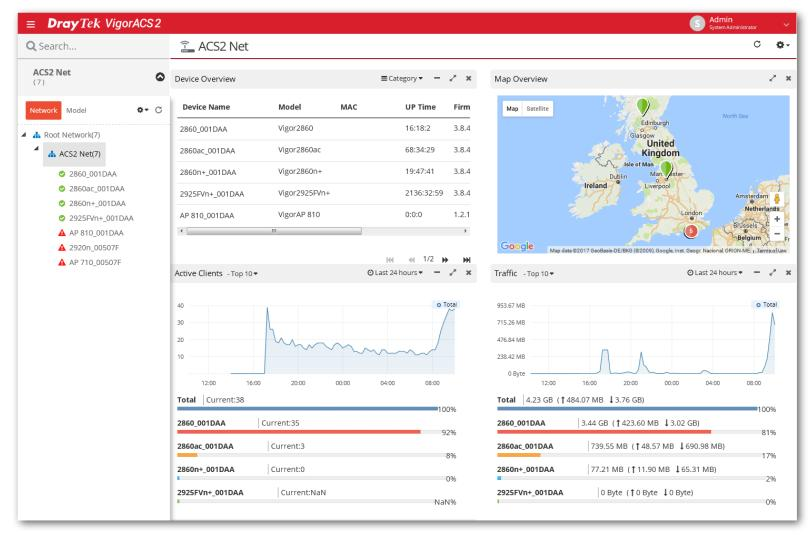


Copy parameters from one device to another or many

Search	🔚 Copy Paran	neters >Profile				
igor 2860n Example Network)	Copy Parameter	1	2	3	-4	5
Configuration	Copy Parameter	Creat profile	Add parameters	Confirm parameter list	Copy to device	Finish Close
WAN	Status					
LAN		Firewall	Index	Parameter		Add To Parameter List
Routing		General	∨ 1	(72 parameter	s)	🕒 Add all
NAT		Setup	Child Protection	n:Alcohol & Tobacco	true	O
Hardware Acceleration		Default Rule	Other:General		false	0
Firewall		Filter Rules DoS Defense	Other:Arts		false	•
User Management		App	Child Protection	n:Nudity	true	0
Objects Setting		Enforcement		rnet:Phishing & Fraud	false	0
QoS		URL Content Filter		necenisning & Fraud		-
Applications		Web Content	Chating:Chat		false	•
VPN		Filter	Black/White Lis	t:Enable	false	0
Wireless LAN		User	Leisure:Sports		false	0
USB Applications		Management	Child Protection	a:Violonco	truo	•
System		▲ Back to Profile List				



Time graphs of throughput, activity, sessions etc.



Dray Tek

For more details, pricing or a demonstration, Please visit <u>www.draytek.co.uk</u> or speak to your distributor.

